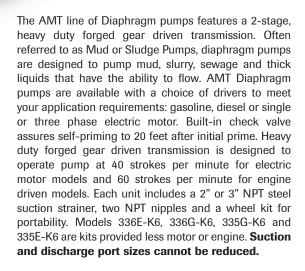
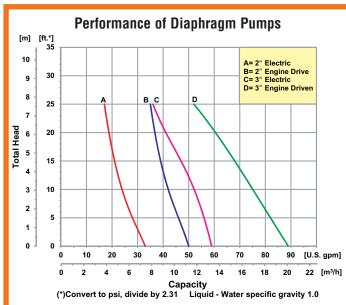


Self-Priming Diaphragm Pumps

- Sand Cast Aluminum Construction for Portability and Durability
- Thermoplastic Santoprene Diaphragm
- 2" or 3" NPT Suction and Discharge Ports
- Self-Priming to 25 Ft. Lift
- Maximum Solids Handling up to 1-5/8"
- Modular Component Design Permits Easy Maintenance and Cleanout
- Driver Options: Gasoline, Diesel or Electric Single & Three Phase Motors
- Delivers up to 90 GPM
- 90° Rotatable Base on All Models



*Shown with 90° Rotatable Base





400 Spring Street • Royersford, PA 19468 USA



Self-Priming Diaphragm Pumps

2" Self-Priming Diaphragm Pumps

Model	Curve	Driver	Run Time (Hours)	Tank Size (Gal/Ltr.)	Ship Wt. (Lbs.)
336G-96	В	Honda GX120▲	2.0	0.52/2.0	160
336G-K6	В	Kit, Less Engine	2.0	N/A	95
336E-96*	А	1.5 HP Electric Motor*	N/A	N/A	165
336E-K6	Α	Kit, Less Motor	N/A	N/A	95

80.00	0.11.1	managers.	A		40 B
waximum	Solias	Handiind	Capacity: 1	1-1/4	4" Diameter

Model	SUC*	DIS*	L**	W**	H**	
336G-96	2"	2"	43.3 [110.1]	20.1 [51.0]	23.2 [59.0]	
336G-K6	2"	2"	N/A	20.1 [51.0]	23.2 [59.0]	
336E-96	2"	2"	44.1 [112.0]	20.1 [51.0]	23.2 [59.0]	
336E-K6	2"	2"	N/A	20.1 [51.0]	23.2 [59.0]	

336E/335E-96 Motors: 115/208-230 VAC, 1 Phase, 15.8 Amp, 60 Hz; 110/220 VAC 50 Hz, 17 Amps

3" Self-Priming Diaphragm Pumps

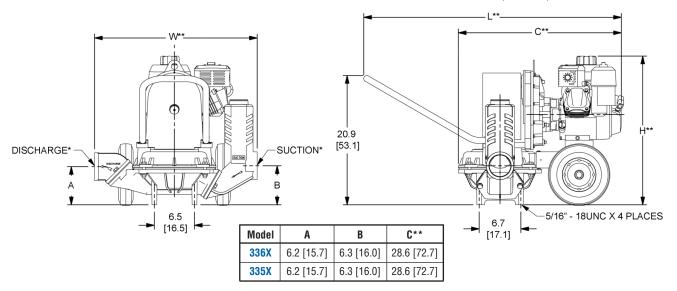
Model	Curve	Driver	Run Time (Hours)	Tank Size (Gal/Ltr.)	Ship Wt. (Lbs.)
335G-96	D	Honda GX120▲	2.0	0.52/2.0	175
335A-96	D	Briggs & Stratton	1.5	0.52/2.0	175
335H-96	D	Honda GX160▲	2.5	0.82/3.1	185
335Z-96	D	Hatz Diesel 1B20	2.7	0.79/3.0	205
335G-K6	D	Kit, Less Engine	N/A	N/A	145
335E-96*	С	1.5 HP Electric Motor*	N/A	N/A	185
335E-K6	С	Kit, Less Motor	N/A	N/A	145

Construction: Sand Cast Aluminum ▲ Oil Alert Included

* Special Order 3 Phase Version Available

Maximum Solids Handling Capacity: 1-5/8" Diameter

- L** H** Model SUC* DIS* 335G-96 3" 43.4 [110.1] 26.4 [67.0] 3" 23.4 [59.4] 335A-96 41.7 [105.9] 26.4 [67.0] 24.1 [61.1] 335H-96 3" 43.9 [111.6] 26.4 [67.0] 24.1 [61.1] 335Z-96 3" 3" 42.4 [107.6] 26.4 [67.0] 25.2 [64.1] 3" 3" 335G-K6 N/A 26.4 [67.0] 23.4 [59.4] 336E-96* 3" 3" 44.1 [112.0] 26.4 [67.0] 23.4 [59.4] 335E-K6 3" 26.4 [67.0] N/A 23.4 [59.4]
- (*) Standard NPT (Female) pipe thread.
- (**) This dimension may vary due to engine manufacturer's specifications. NOTE: Dimensions are in inches (centimeters) and have a tolerance of \pm 1/8".



Standard Features

- Driver Options: Gasoline, Diesel or Electric Single & Three **Phase Motors**
- 2" to 3" NPT Port Sizes
- Maximum Temperature 180° F
- Models 336E-96/335E-96-1.5 HP Single Phase, 115/230 VAC Volt Motor with Manual Reset Overload
- Models 336G-K6/335G-K6-Kit Furnished Less Engine. For use with Gasoline or Diesel Engines with 0.75" Keyed Shaft (SAE J609a Mounting Flange)
- Models 336E-K6/335E-K6-Kit Furnished Less Motor. For use with Electric Motor (1725 RPM) or Air Motor with a Minimum of 1.5 HP (56C Mounting Flange Required)



Manufacturer of AMT & IPT Pumps

400 Spring Street • Royersford, PA 19468 USA

www.amtpump.com • 888-amt-pump (268-7867)

