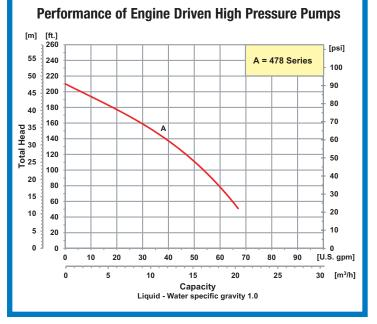
1-1/2" Engine Driven Self-Priming Two Stage High Pressure Pumps

- Cast Iron Construction with Stainless Steel Closed Impellers
- Buna-N Mechanical Seal and O-Ring
- 1-1/2" NPT Port Size
- Self-Priming*
- Engine Options: Honda GX160
- Maximum Flow up to 68 GPM
- Maximum Head up to 90 PSI
- Heavy Duty Steel Roll Frame Included
- Wheel Kit Available

*Requires Foot Valve (Included) Above 10 Ft.

The AMT line of Engine Driven High Pressure pumps is designed for lawn sprinkling, agricultural spraying, dewatering, fire fighting, emergency water supply and pressure boosting. Two-stage models feature cast iron diffusers and 300 series stainless steel investment cast impellers producing up to 90 PSI that generally requires 8 horsepower or more from a single stage pump. Pumps offer a broad selection of gasoline engines from the leading engine manufacturer with dependable service worldwide. All models include: cast iron pipe nipples, strainer/ foot valve and rugged heavy duty steel roll frame for protection and durability.



400 Spring Street • Royersford, PA 19468 USA

Model 4789-95

www.amtpump.com • 888-amt-pump (268-7867)

A Gorman-Rupp Company

AMT

For use with nonflammable liquids compatible with pump component materials. Viton* and Teflon* are registered trademarks of E. I. Dupont.

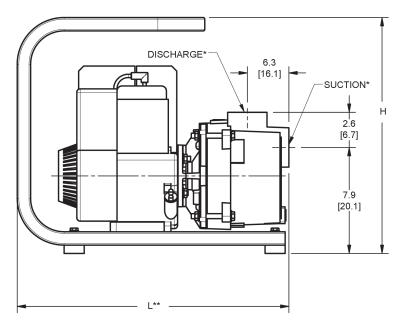


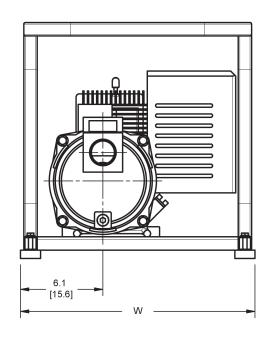
		<i>,</i>		Run Time			
Model	Driver	Elastomers/Faces	Gal/Ltr)	(Hr.)	(Lbs.)		
4789-95	Honda GX160	Buna-N	0.82/3.1	2.0	100		

Pump Dimensional & Specification Data

Construction: Cast Iron with Stainless Steel Impellers

▲ Oil Alert Included





Model	HP Class	DIS*	SUC*	L**	W**	H
4789-95	5 HP	1½	1½	20.2 [51.3]	17.5 [44.4]	17.6 [44.7]

Optional Wheel Kit For Roll Frame Pumps

Model	Features	Ship Wt. (Lbs.)	
C402-90	Includes 10" semi-pneumatic tires on steel wheels with steel clamps and handles for universal mounting to frame.	25	

(•) HP Class represents market category and is not intended to define actual horsepower

(*) Standard NPT (Male) pipe thread.

(**) This dimension may vary due to motor manufacturer's specifications. NOTE: Dimensions are in inches (centimeters) and have a tolerance of \pm 1/8"

Standard Features

- Buna-N Mechanical Seal and O-ring
- Stainless Steel High Efficiency Closed Impellers
- Two NPT Pipe Nipples
- Self-primes to 10 Ft. Without Foot Valve
- Replaceable Volute/Diffuser

- Maximum Temperature 180° F
- Maximum Working Pressure 150 PSI
- · Delivers up to 68 GPM
- Strainer/Foot Valve Included
- Optional Wheel Kit Available



Manufacturer of AMT & IPT Pumps 400 Spring Street • Royersford, PA 19468 USA www.amtpump.com • 888-amt-pump (268-7867)



The Gorman-Rupp Company reserves the right to discontinue any model or change specifications at any time without incurring any obligation. ©2022 AMT Pump Company. All rights reserved.

P° 0622