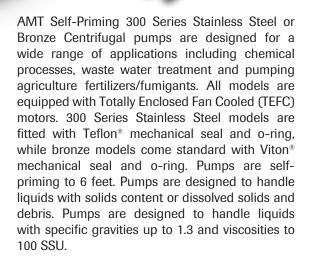


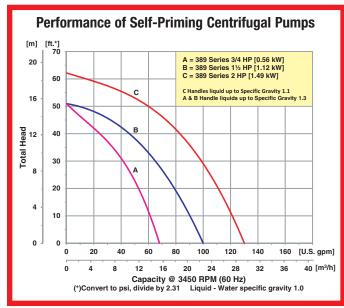
- Available in: Bronze or 300 Series Investment Cast Stainless Steel Construction with Stainless Steel Impeller
- Viton® or Teflon® Mechanical Seal and O-Ring – Depending on Model
- Dual Volute Design

Model 3890-98

Stainless Steel

- 1-1/2" NPT Suction and Discharge Ports
- Maximum Temperature
 - Bronze 200° F
 - Stainless Steel 250° F
- Maximum Flow 132 GPM
- Maximum Head 63 Ft.
- Self-Priming to 6 Ft.
- Self-Cleaning, Semi-Open Impeller
- Solids Handling and Dirty Water Design
- 3/4 to 2 HP Totally Enclosed Fan Cooled (TEFC) Motor Single or Three Phase Motor







400 Spring Street • Royersford, PA 19468 USA

Model 3890-97 Bronze



1-1/2" Self-Priming Chemical Pumps

Pump Dimensional & Specification Data

Model ‡	Curve	НР	PH	ENC	Voltage @ 60 Hz +	Full Load Amps	SUC*	DIS*	L**	W**	Н	Ship Wt. (Lbs.)
3890	Α	3/4	1	TEFC	115/230	9/5			15.8 [40.1]	8.8 [22.3]	9.5 [24.1]	52
3892	А	3/4	3	IEFU	230/460	3/2	1½	1½	15.3 [38.8]	8.8 [22.3]	9.5 [24.1]	41
3891	В	1½	1	TEFC	115/230	18/9			16.5 [41.9]	8.8 [22.3]	9.5 [24.1]	56
3893			3		230/460	5/3			16.3 [41.4]	8.8 [22.3]	9.5 [24.1]	55
3894		2	3	TEFC	230/460	6/3			17.3 [43.9]	8.8 [22.3]	9.5 [24.1]	56
3899	С	2	N/A	PED	N/A	N/A			13.4 [34.0]	6.5 [16.5]	9.5 [24.1]	34

(*) Standard NPT (Female) pipe thread.

(**) This dimension may vary due to motor manufacturer's specifications.

(+) 3-Phase motors can also operate on 50 Hz. (this will change full load amps, service factor and RPM)

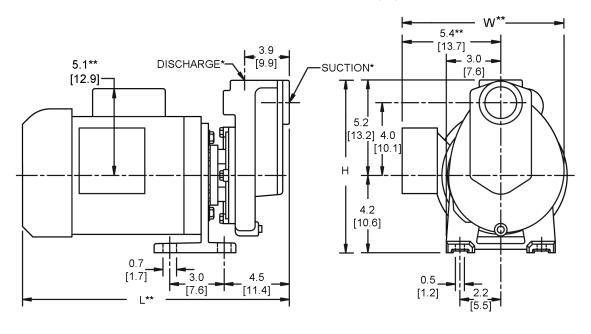
NOTE: Dimensions are in inches (centimeters) and have a tolerance of \pm 1/4".

NOTE: Electric supply for ALL motors must be within \pm 10% of nameplate voltage rating (e.g 230V \pm 10%=207 to 253)

Maximum Solids Handling Capacity:1/8" Diameter

* Add Suffix -97 or -98 for Specific Model (Ex. 3890-97)
(-97) Cast Bronze Construction with Stainless Steel
Impeller and Viton® Seals

(-98) Cast Stainless Steel Construction with Teflon ® Seals



Standard Features

- Bronze or Stainless Steel Construction with Stainless Steel Impeller
- Viton® or Teflon® Mechanical Seal and O-ring Depending on Model
- 1-1/2" NPT Suction and Discharge Ports
- Maximum Temperature
 - Bronze 200° F
 - Stainless Steel 250° F
- Self-priming to 6 Ft.

- Maximum Working Pressure 75 PSI
- Self-cleaning, Semi-open Impeller
- Pedestal Models Feature Epoxy Coated Bearing Housing with 3/4" Diameter Stainless Steel Shaft with 3/16" Keyway and Sealed Ball Bearings
- 3/4 to 2 HP Totally Enclosed Fan Cooled (TEFC) Single or Three Phase Motors
- Designed to handle liquids of specific gravities up to 1.3
- QSP Quick Ship Pump for Many Models

Hazardous Duty/Xplosion Proof motors available from stock ranging from 1 to 10 HP; CALL FOR QUOTATION & LEAD TIME!



Manufacturer of AMT & IPT Pumps

400 Spring Street • Royersford, PA 19468 USA

www.amtpump.com • 888-amt-pump (268-7867)

