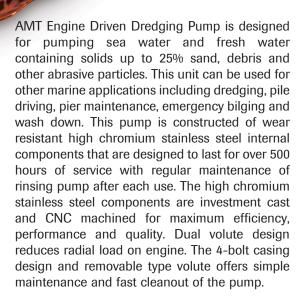
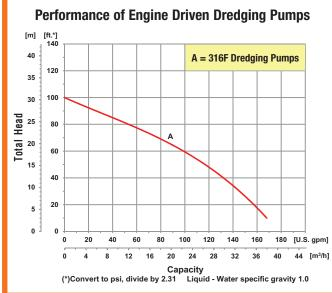


2" Self-Priming Engine Driven Dredging Pumps

- High Chromium Stainless Steel Internal Components Resist Wear from Sea Water Mixed with Abrasive Sand
- Silicon Carbide Mechanical Seal Resists Abrasives and Extends Seal Life
- Heavy Duty Cast Iron Casing and Adapter Ensures Durability for Severe Service Conditions
- O-Ring Casing Seal for Ease of Service and Cleaning
- Engine Options: Honda Gasoline & Hatz Diesel Engines
- Solids Handlings and Dirty Water Design
- Maximum Solids Handling 1/2"
- Self-Primes to 10 Feet in
 1 Minute with Maximum Suction
 Lift of 20 Feet
- Maximum Flow 173 GPM
- Discharge Pressure up to 44 PSI







400 Spring Street • Royersford, PA 19468 USA



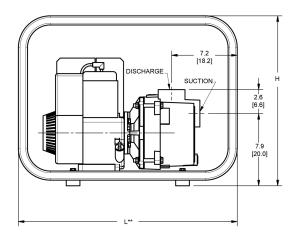
Engine Driven Dredging Pumps

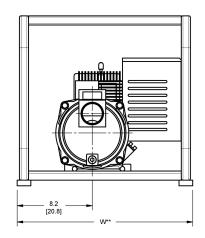
Pump Dimensional & Specification Data

Model	Port	Driver	Seals	Run Time (Hours)	Tank Size (Gal/Ltr.)	Ship Wt. (Lbs.)
316F-95	2" NPT	Honda GX160 OHV▲	Silicon Carbide	2.0	0.82/3.1	85
316F-Z5		Hatz Diesel 1B30	Mechanical Seals with Buna-N Built In Check	2.7	0.79/3.0	110
316F-99		Pedestal Ball Bearing w/ 3/4" Keyed Shaft	Valve & O-rings	N/A	N/A	50

Construction: Cast Iron with High Chromium **Stainless Steel Wear Parts**

Maximum Solids Handling Capacity: 1/2" Diameter ▲ Oil Alert Included





Model	HP Class +	SUC*	DIS*	L**	W**	Н
316F-95	5 HP	2	2	24.0 [60.9]	19.2 [48.7]	18.6 [47.2]
316F-Z5	5 HP	2	2	31.0 [78.7]	22.5 [57.1]	23.6 [59.9]
316F-99+	N/A	2	2	15.1 [38.3]	8.0 [20.3]	8.9 [22.6]

(♦) HP Class represents market category and is not intended to define actual horsepower.

(+) Minimum 5 HP Required

- (*) Standard NPT (Female) pipe thread.
- (**) This dimension may vary due to engine manufacturer's specifications.
- NOTE: Dimensions are in inches (centimeters) and have a tolerance of \pm 1/8".

Standard Features

- · High Chromium Stainless Steel Internal Components Resist Wear from Sea Water Mixed with Abrasive Sand
- · Silicon Carbide/Buna-N Mechanical Seal Resists Abrasives and Extends Seal Life
- · Heavy Duty Cast Iron Casing and Adapter Ensures Durability for Severe Service Conditions
- · O-ring Casing Seal for Ease of Service and Cleaning
- Maximum Working Pressure 75 PSI
- Maximum Temperature 180° F

- Maximum Flow 173 GPM
- · Dual Volute Design for Hydraulic Balance
- Maximum Head 101 Ft. @ Sea Water (42 PSI)
- Self-Primes to 10 Ft. in 1 Minute with Maximum Lift of 20 Ft.
- (2) NPT Pipe Nipples, (1) Discharge Elbow and (1) Suction Strainer Included
- · Heavy Duty Steel Roll Frame for Portability



Manufacturer of AMT & IPT Pumps

400 Spring Street • Royersford, PA 19468 USA

www.amtpump.com • 888-amt-pump (268-7867)

